# ABclonal www.abclonal.com

# APC Rabbit anti-Human Nectin-1/CD111 mAb

Catalog No.: A25197

## **Basic Information**

#### **Observed MW**

## Calculated MW

57kDa/51kDa/39kDa

# Category

Primary antibody

# **Applications**

FC

## **Cross-Reactivity**

Human

#### CloneNo number

ARC65140-APC

## Conjugate

APC. Ex:650nm. Em:660nm.

# **Background**

This gene encodes an adhesion protein that plays a role in the organization of adherens junctions and tight junctions in epithelial and endothelial cells. The protein is a calcium(2+)-independent cell-cell adhesion molecule that belongs to the immunoglobulin superfamily and has 3 extracellular immunoglobulin-like loops, a single transmembrane domain (in some isoforms), and a cytoplasmic region. This protein acts as a receptor for glycoprotein D (gD) of herpes simplex viruses 1 and 2 (HSV-1, HSV-2), and pseudorabies virus (PRV) and mediates viral entry into epithelial and neuronal cells. Mutations in this gene cause cleft lip and palate/ectodermal dysplasia 1 syndrome (CLPED1) as well as non-syndromic cleft lip with or without cleft palate (CL/P). Alternative splicing results in multiple transcript variants encoding proteins with distinct C-termini.

# **Recommended Dilutions**

FC

5 μl per 10^6 cells in 100 μl volume

# **Immunogen Information**

Gene ID 5818 **Swiss Prot** 

Q15223

## **Immunogen**

Recombinant fusion protein containing a sequence corresponding to amino acids 1-334 of human Nectin-1/CD111 (NP\_002846.3).

# **Synonyms**

ED4; PRR; HIgR; HV1S; HVEC; OFC7; PRR1; PVRR; CD111; PVRL1; PVRR1; SK-12; CLPED1; nectin-1

# **Contact**

<b>a</b>		400-999-6126
$\bowtie$		cn.market@abclonal.com.cn
$\odot$	T	www.abclonal.com.cn

## **Product Information**


SourceIsotypePurificationRabbitIgGAffinity purification


## Storage

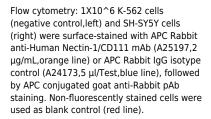
Store at 2-8°C. Avoid freeze.

Buffer: PBS with 0.03% proclin300,0.2% BSA,pH7.3.

# **Validation Data**







Flow cytometry:  $1X10^6$  SH-SY5Y cells were surface-stained with APC Rabbit IgG isotype control (A24173,5  $\mu$ I/Test,left) or APC Rabbit anti-Human Nectin-1/CD111 mAb (A25197,5  $\mu$ I/Test,right).