

Biotinylated Recombinant Human LILRB2/ILT-4/CD85d Protein

Catalog No.: RP00341B Recombinant

Sequence Information

Species Gene ID Swiss Prot Human 10288 Q8N423-1

Tags C-His&Avi

Synonyms

CD85d; ILT4; ILT-4; ILT4CD85d; LILRB2; LIR2; MIR10

Product Information

Source Purification HEK293 cells > 95% by SDS-

PAGE[]> 95% by

HPLC

Calculated MW Observed MW

50.2 kDa 70-75 kDa

Endotoxin

< 1 EU/ μg of the protein by LAL method

Formulation

Lyophilized from 0.22 µm filtered solution in PBS (pH 7.4). Normally 8% trehalose is added as protectant before lyophilization.

Reconstitution

Centrifuge the vial before opening. Reconstitute to a concentration of 0.1-0.5 mg/mL in sterile distilled water. Avoid vortex or vigorously pipetting the protein. For long term storage, it is recommended to add a carrier protein or stablizer (e.g. 0.1% BSA, 5% HSA, 10% FBS or 5% Trehalose), and aliquot the reconstituted protein solution to minimize free-thaw cycles.

Contact

6		400-999-6126
\bowtie		cn.market@abclonal.com.cn
•	Τ	www.abclonal.com.cn

Background

The immunoglobulin-like transcript (ILT) comprise a family of activating and inhibitory type immunoreceptors whose genes are located in the same locus that encodes killer cell Ig-like receptors (KIR). ILT4, also known as LIR-2 and LILRB2, is a type I transmembrane protein expressed primarily on monocytes and dendritic cells (DC). LILRB2 is a receptor for class I MHC antigens. Recognizes a broad spectrum of HLA-A, HLA-B, HLA-G and HLA-F alleles.

Basic Information

Description

Biotinylated Recombinant Human LILRB2/ILT-4/CD85d Protein is produced by HEK293 cells expression system. The target protein is expressed with sequence (Gln22-His458) of Human LILRB2/CD85d/ILT4 (Accession #Q8N423-1) fused with a C-His&Avi tag at the C-terminus.

Bio-Activity

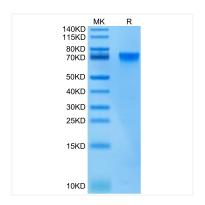
Storage

Store at -20°C. Store the lyophilized protein at -20°C to -80 °C up to 1 year from the date of receipt.

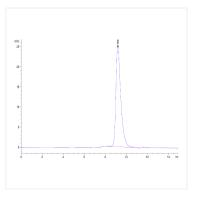
After reconstitution, the protein solution is stable at -20°C for 3 months, at 2-8°C for up to 1 week.

Avoid repeated freeze/thaw cycles.

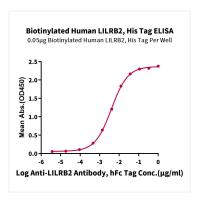
Validation Data



Biotinylated Human LILRB2 on Tris-Bis PAGE under reduced condition. The purity is greater than 95%.



The purity of Biotinylated Human LILRB2 is greater than 95% as determined by SEC-HPLC.



Immobilized Biotinylated Human LILRB2, His Tag at 0.5 μ g/mL (100 μ L/Well) on streptavidin (5 μ g/mL) precoated plate. Dose response curve for Anti-LILRB2 Antibody, hFc Tag with the EC₅₀ of 4.0ng/mL determined by FLISA